

TO COMPLETE YOUR ORDER, THIS DOCUMENT MUST BE SIGNED AND FAXED TO AKER ORDER DESK FAX: (304) 263-8369 • PHONE: 1-800-962-2537

DATE:		JOB NAME:	
CUSTOMER:		QUOTE#:	
SHIP TO:			
P.O. #:		PHONE:	
QUANTITY:		SPECIAL NOTES:	
	/ /		/ /
PLUMBING CONTRACTOR APPROVAL	DATE	GENERAL CONTRACTOR APPROVAL	DATE
	/ /		/ /
ENGINEER APPROVAL	DATE	ARCHITECT APPROVAL	DATE

IMPORTANT NOTES:

- 1. MAAX assumes no responsibility for final code compliance. Information and specifications taken from this document must be confirmed with appropriate authorities.
- 2. Units are code compliant when fully equipped and installed according to guidelines.
- 3. Due to possible water leaks between the threshold of the shower and the curtain, MAAX recommends the installation of a floor drain outside the unit.

INTERIOR DIMENSIONS	60" L x 30 ¼" W x 76 %" H
EXTERIOR DIMENSIONS	62 1⁄8" L x 33 1⁄4" W x 78 3⁄8" H
SKIRT HEIGHT	3⁄4"
THRESHOLD HEIGHT	1⁄2"
WEIGHT	195 LB
MATERIAL	GELCOAT
WARRANTY	5 YEARS

(141334)



STANDARD FEATURES

- 1-piece roll-in shower
- Reinforced according to Fair Housing Act accessibility requirements
- Center drain
- Textured bottom
- Available in standard and non-standard colors

COMPLIANT PACKAGE

Fully equipped - ADA compliant

Shower base model with complete ADA package (without seat)

- 1 x Horizontal U-shaped 27" x 60" x 27" textured stainless steel grab bar
- · Chrome pressure balance mixing valve with hand-held shower
- Chrome 24" slide bar & 60" flexible hose

Specify colors

White Bone Biscuit

Non-standard color: __

Options

60" Chrome curtain rod (factory-installed)

Chrome recessed soap dish (drilled, not installed)

Accessories (sold separately)

Solid Brass drain with Chrome plated stainless steel grid

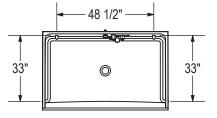
60" White vinyl shower curtain with stainless steel hooks

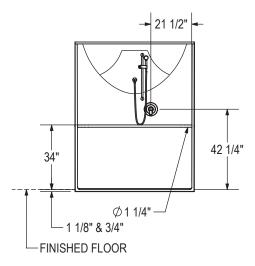


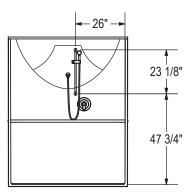
TO COMPLETE YOUR ORDER, THIS DOCUMENT MUST BE SIGNED AND FAXED TO AKER ORDER DESK FAX: (304) 263-8369 • PHONE: 1-800-962-2537

TECHNICAL DRAWINGS

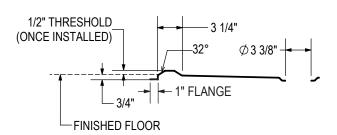
Left side shown Right side symmetrical







DAM PROFILE



MINIMUM CLEARANCE Minimum Alcove Depth Unit Rough-In Depth Drain Center FRAMING DIMENSIONS ΦT SHOWER 60" X 30" Dept 6" ADA C 60" F 5 G 30" E Clearance zone from the Drain Center Alcove Length / Unit Length control wall and adjacent to the open face. Model А в С D Е 141334 62 % 33 1/4 32 1/4 15 ½ 31 ¾ F